

2/3/2025

ALCATRAZ BASKETBALL SYSTEM

Installation, Operation & Maintenance Manual

PLAY HARD SPORTS EQUIPMENT

13 Alex Fisher Drive Burleigh Heads, QLD 4220



Contents

Introduction	2
Installation Instructions	3
Identification of Supplied Items	3
Footing Details	
Assembly	
Maintenance	
Replacement Items	8
Warranty:	



Introduction

ARIES system is a combination of Futsal and Basketball designed and built by Play Hard Sports Equipment and Structurally Certified by a Structural Engineer. The unit can be installed in half courts, public space areas or private homes. The whole unit has been made using galvanised steel. The basketball unit has a B18f backboard, and a Pro Rim R11b.

B18f Backboard: The backboard is 1800 x 1050mm, with 50mm wide black markings which are painted onto the board. The backboard is fixed to an Aluminium frame in the factory using a noise-dampening material, reducing the noise from ball rebounding. The backboard can be Polyboard, acrylic, or glass.

Pro Rim R11b: The heavy-duty basketball ring is made from high tensile steel, which has been load tested to 300kg. The ring is bolted through the backboard and backboard frame. The frame then attaches to the tower. This takes any load off the backboard thus increasing the life of the board. The R11b ring has a lifetime guarantee.

The basketball unit meets the QLD Education specifications for basketball equipment and meets the Compliance Certificate for Building Design or Specification. All designs and drawings remain the Intellectual Property of Play Hard Sports Equipment and may not be used without approval.

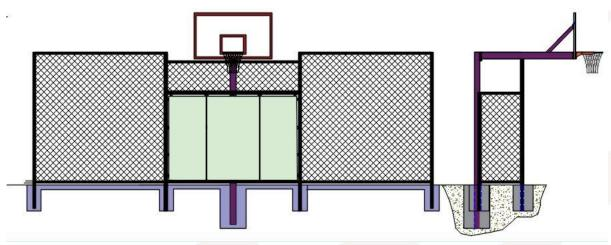


Fig: ARIES Combination Futsal and Basketball

Email: email@playhardsports.com.au | W: www.playhardsports.com.au



Installation Instructions

Identification of Supplied Items

Please refer to the parts list provided to check if you have received all the items required for the installation of the system. Contact us immediately if any parts are missing. Please mind that some of the parts may have already been pre-assembled and some of the fasteners and fittings may have been already fitted to the parts.

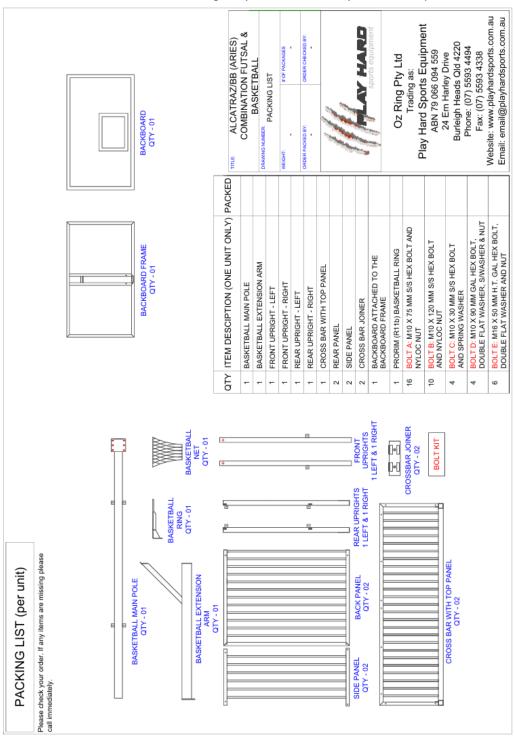


Fig: ARIES Packing List



Footing Details

The details for the footing layout for the Alcatraz-BB System are shown in the image below. Please ensure that the Main Pole face is square to the desired playing direction when concreting, and the Pole is concreted at the right distance from the baseline depending on the basketball outreach.

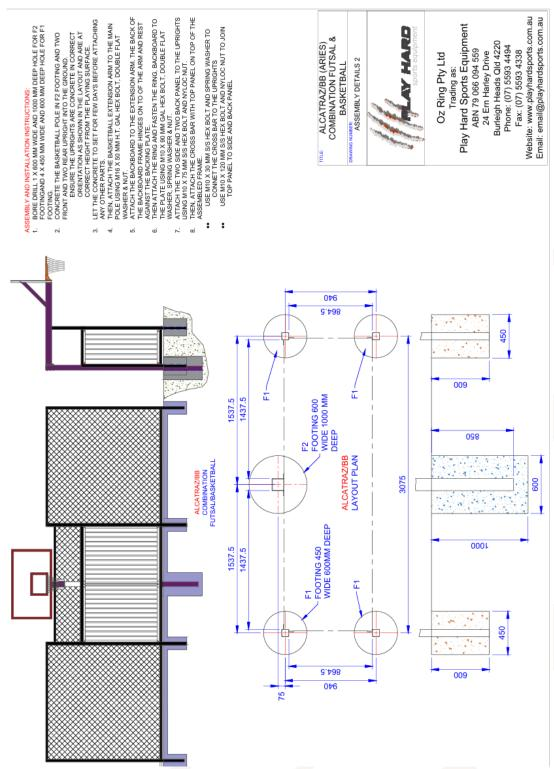


Fig: Alcatraz-BB Footing Details



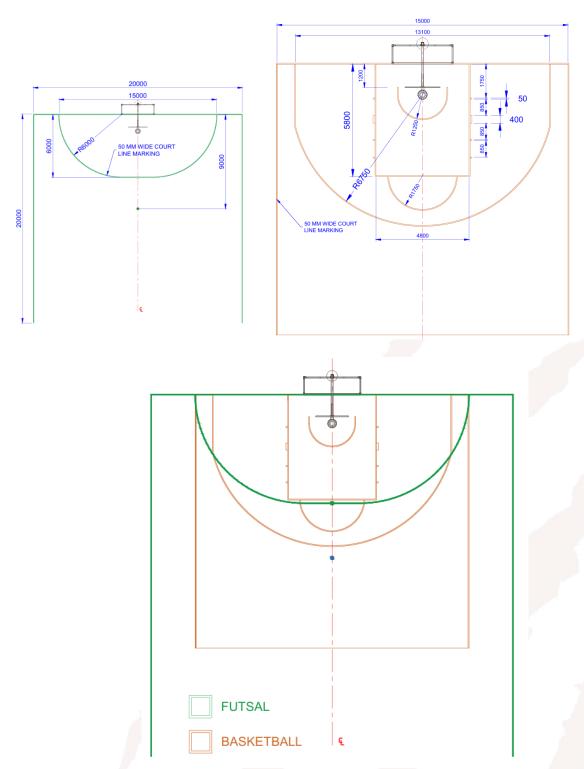


Fig: Aries Court Layout



Assembly

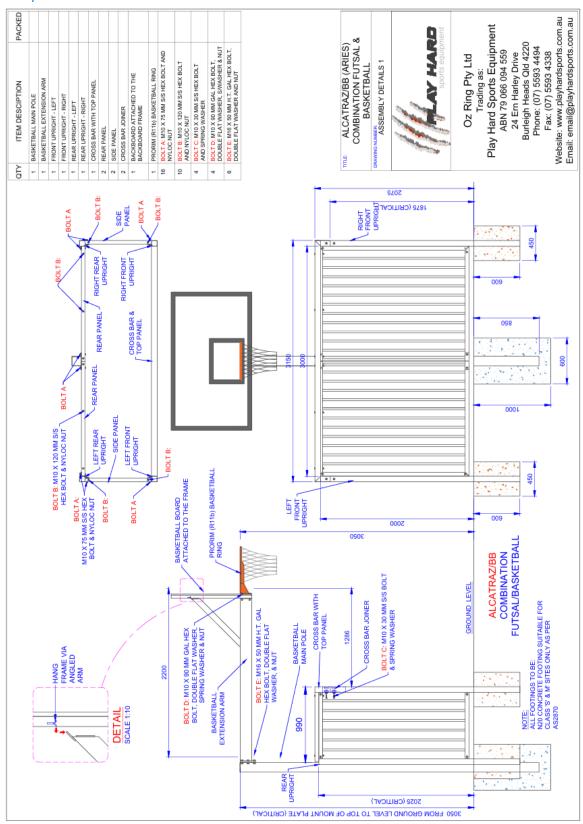


Fig: Aries Assembly 1 of 2



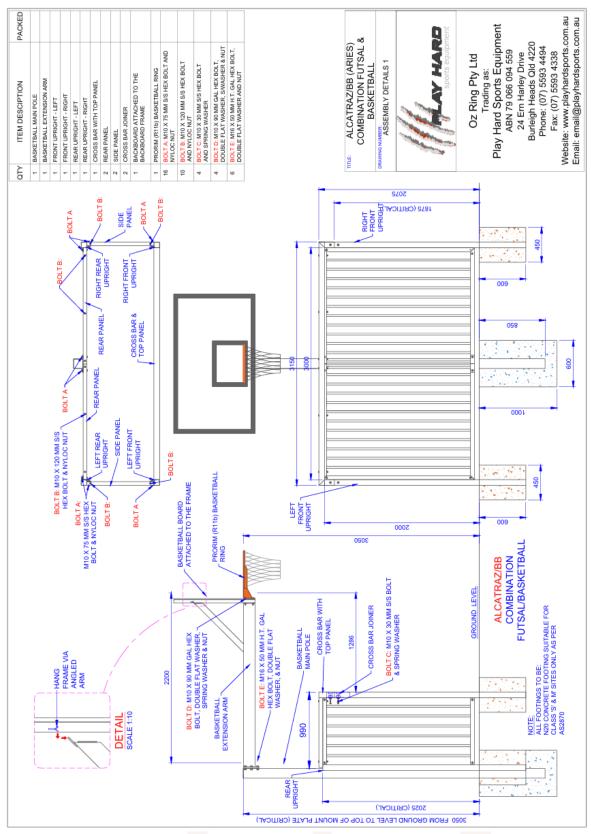


Figure: Aries Assembly 2 of 2



Maintenance

- 1. Regularly check all bolts on the unit to ensure they have not loosened.
- 2. Check that the backboard is secured to the frame.
- 3. Whilst the equipment is hot dip galvanized it is always advisable to check for any areas of rust and apply cold gal spray if this occurs and apply spray paint with gloss black.
- 4. If the backboard becomes dirty- wipe it over with a wet rag.

Replacement Items

Backboard: B1810p Basketball ring: Pro Rim R11b

Net: BN6



Warranty Certificate:



When you purchase a Play Hard Sports Equipment product you have the peace of mind in knowing that your product is covered by Play Hard Sports Equipment's 10-year manufacturer's warranty against faulty workmanship and materials.

The warranty covers damage or failure of the product during normal intended use. The warranty does not include damage to the product resulting from accident, misuse, improper installation, operation, or unauthorised repair or alteration. Products manufactured for home use are not guaranteed for use in commercial applications.

If the product should become defective within the warranty period, please get in touch with Play

Hard Sports Equipment customer service:

24 Ern Harley Drive Burleigh Heads QLD 4220

Ph: (07) 55934494

Fax: (07) 55934338

Email: email@playhardsports.com.au